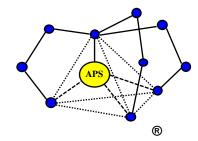
Applied Polymer Systems, Inc.



Safety Data Sheet

1. IDENTIFICATION OF THE PRODUCT AND THE COMPANY

Product Name: APS 707 Silt Stop

Supplied: Applied Polymer Systems Inc.

Woodstock, GA 30189 Tel. 678-494-5998 Fax. 678-494-5298 www.siltstop.com

2. HAZARD IDENTIFICATION

Aqueous solutions or powders that become wet render surfaces extremely slippery.

3. COMPOSITION/INFORMATION ON INGREDIENTS

Identification of the preparation: Anionic water-soluble Co-polymer

4. FIRST AID MEASURES

Inhalation: Move to fresh air.

Skin contact: Contact with wet skin could cause dryness and chapping. Wash with water and soap. In case

of persistent skin irritation, consult a physician.

Eye contact: Rinse thoroughly with plenty of water, also under the eyelids, seek medical attention in case of

persistent irritation.

Ingestion: Consult a physician

5. FIRE-FIGHTING MEASURES

Suitable extinguishing media: Water, water spray, foam, carbon dioxide, dry powder.

Special fire-fighting precautions: Aqueous solutions or powders that become wet render surfaces extremely slippery.

Protective equipment for firefighters: No special equipment required.

6. ACCIDENTAL RELEASE MEASURES

Personal precautions: No special precautions required.

Methods for cleaning up: Do Not flush with water. Clean up promptly by sweeping or vacuum. Keep in suitable and

closed containers for disposal. After cleaning, flush away traces with water.

7. HANDLING AND STORAGE

Handling: Avoid contact with skin and eyes. Avoid dust formation. Do not breath dust. Use dust mask during

handling. Wash hands after handling.

Storage: Keep in a cool, dry place. (0-30° C) DO NOT FREEZE

8. EXPOSURE CONTROLS / PERSONAL PROTECTION

Engineering controls: Use local exhaust if dusting occurs. Natural ventilation is adequate in absence of dust.

Personal protection equipment

Respiratory Protection: Dust safety masks are recommended where dusting may occur.

Hand protection: Dry cloth, leather or rubber gloves.

Eye Protection: Safety glasses with side shields or face masks. Do not wear contact lenses.

Skin protection: No special protective clothing required.

Hygiene measures: Wash hands before breaks and at end of work day.

9. PHYSICAL AND CHEMICAL PROPERTIES

Form: Granular solid
Color: White
Odor: None
pH: 7.7—7.8
Melting point: N/A
Flash point: N/A
Vapor density: N/A

10. STABILITY AND REACTIVITY

Stability: Product is stable, no hazardous polymerization will occur.

Materials to avoid: Oxidizing agents may cause exothermic reactions.

Hazardous decomposition products: Thermal decomposition may produce nitrogen oxides (NOx), carbon oxides.

11. TOXICOLOGICAL INFORMATION

Acute toxicity

LC 50 / Daphnia magna | 48 hr | 24.78 mg/L NOEC | Daphnia magna | 48 hr | <26.25 ppm LC 50 | Oncorhynchus mykiss | 96 hr | >3360 ppm NOEC | Oncorhynchus mykiss | 96 hr | 3360 ppm

12. ECOLOGICAL CONSIDERATIONS

Chronic toxicity

LC 25 (Survival) / C. dubia / 8 day / 210 ppm NOEC (Survival) / C. dubia / 8 day / 210 ppm NOEC (Survival) / C. dubia / 8 day / 210 ppm

LC 25 (Survival) / *P. promelas* / 7 day / >1680 ppm
NOEC (Survival) / *P. promelas* / 7 day / 1680 ppm
NOEC (Growth) / *P. promelas* / 7 day / 1680 ppm

Bioaccumulation: The product is not expected to bioaccumulate.

Persistence / degradability: Not readily biodegradable: (85% after 180~days). did not reveal adverse health effects.

13. DISPOSAL CONSIDERATIONS

Waste from residues/unused products.

Any disposal practice must be in compliance with local, state and federal laws and regulations (contact local or state environmental agency for specific rules).

14. TRANSPORT INFORMATION

Not regulated by DOT, RCRA status-Not a hazardous waste

15. REGULATORY INFORMATION

All components of this product are either listed on the inventory or are exempt from TSCA Chemical Substances Inventory:

listing.

Not concerned

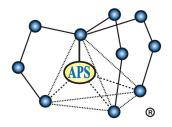
SARA Section 311 / 312 Hazard Class: RCRA Status: Not RCRA hazardous

16. OTHER INFORMATION

NFPA and HMIS ratings:

NFPA Health: Flammability: 1 Reactivity: 0 HMIS Health Flammability 1 Reactivity

DATE EDITED: Dec 4th 2015



Applied Polymer Systems

519 Industrial Drive, Woodstock, GA 30189 www.siltstop.com

APS 700 Series Silt Stop®

Polyacrylamide Erosion Control Powder

APS 700 Series Silt Stop[®] is a group of soil specific tailored polyacrylamide co-polymer powders for erosion control. They reduce and prevent erosion of fine particles and colloidal clays from soil into stormwater.

Primary Applications

- Mine Tailings and Waste Piles
- Newly cleared Construction or Building Sites
- Road and Highway construction
- Hydroseeding and Water Truck application
- Hand spreading and Ditch placement

Features and Benefits

- Removes solubilized soils and clay from water
- · Prevents colloidal solutions in water when applied to the soil surface
- Will reduce soil movement during rain event on moderate slopes
- Binds cationic metals within the soil matrix, reducing solubilization
- Reduces pesticide and fertilizer loss during rain events
- Reduces wind borne dust conditions
- Increases soil permeability and water penetration to shallow plants
- Reduces operational and cleanup costs
- Reduces environmental risk and compliance

Specifications / Compliances

- ANSI/NSF Standard 60 Drinking water treatment chemicals
- 48h or 96h Acute Toxicity Tests (D. magna, P. promelas, or O. mykiss)
- 7 day Chronic Toxicity Tests (P. promelas or C. dubia)

Packaging

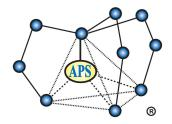
APS 700 Series Silt Stop® is packaged in 50 pound bags

Technical Information

Appearance: White granular powder Bulk Density: 40-50 lbs./cubic foot Percent Moisture: 15% maximum

pH 0.5% solution :6-8 Shelf Life: up to 5 years

Note: Dosage-application rates are determined on soil specific testing. Soil polymers and blends should never be used without testing the soil first. Consult your local distributor or send your samples to Applied Polymer Systems, Inc.



Applied Polymer Systems

519 Industrial Drive, Woodstock, GA 30189 www.siltstop.com

Coverage

Soft Armoring application rate (per acre coverage): Hydroseeding application rate (per acre coverage): varies varies by soil content and grade of slope.

by soil content and grade of slope.

Gentle to Moderate slopes (0 to 4H:1V)

High Clay Content: 10-20 # powder **High Sand Content:** 25-50 # powder

Steep slopes (3H:1V to 1H:1V)

High Clay Content: 20-35 # powder **High Sand Content:** 45-50 # powder Gentle to Moderate slopes (0 to 4H:1V)

High Clay Content: 10-20 # powder/ 3000 gallons/ acre High Sand Content: 25-50 # powder/ 3000 gallons/ acre

Steep slopes (3H:1V to 1H:1V)

High Clay Content: 20-35 # powder/ 3000 gallons/ acre High Sand Content: 40-50 # powder/ 3000 gallons/ acre

Directions for Use

Dry Form - APS Silt Stop® Powder may be applied by hand spreader, mechanical disc, or hand sowing. Slope or ditch application may require artificial support such as straw, or wood fiber mulch to reduce down slope movement. Areas of high water velocity will require benching or tier structuring to reduce velocity. Sheet flow applications are best. APS Silt Stop® Powder may be mixed with dry silica sand to aid in spreading. Ratios of sand to powder will vary in accordance with the type of spreading device used.

Liquid Form - APS Silt Stop® Powder may be applied with hydroseeders, water trucks or other spraying devices. All spraying devices must have a mechanical agitator or mixing apparatus or hydraulic recirculation. Caution - Do Not mix powder into a spraying device that does not contain a mixing apparatus.

Mixing - Sprinkle powder into the water with the mixing apparatus operating as the last material to be added to the mix. Three to Five minutes of mixing will be required after the powder is sprinkled into the water. ADD THE POWDER SLOWLY-adding the powder to fast will result in clumping resulting in poor performance.

Longer mixing times will create high viscosity solutions possibly causing some types of spray equipment to undergo cavitations.

Caution - Do Not exceed 8 lbs / 1500 gallons as viscosity of the water may damage spraying equipment. (This will treat ½ acre)

Clean-up

Spilled powder should be cleaned up dry as best as possible using broom or vacuum. Extreme slippery conditions will result. In event of skin contact, wash power from skin as soon as possible using soap and water.

Precautions / Limitations

- Prevent inhalation of the powder, use adequate dust mask.
- Clean up spills quickly. Do not use water unless necessary, extremely slippery conditions will result.
- Do not add water to the APS Silt Stop® Powder; add the powder (sprinkle) to the water slowly.
- APS Silt Stop® Powder will remain viable on the soil surface for 60-90 days. Longer viability will occur when applied powder is covered with straw or wood fiber mulch.
- APS 700 Series Silt Stop® powders have been specifically tailored to specific soil types. Soil types in varying geographical areas may require testing. If proper performance of this product is not satisfactory, contact Applied Polymer Systems.