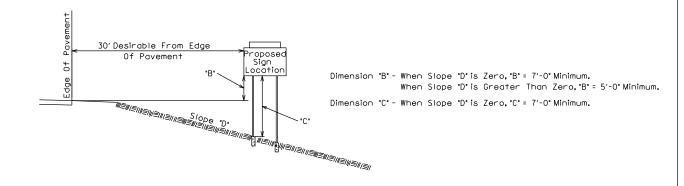
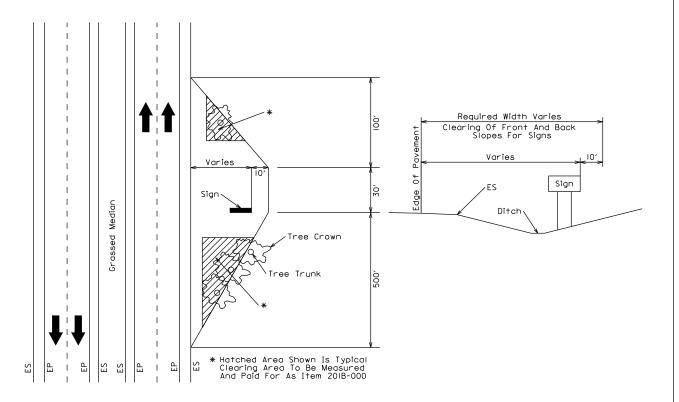


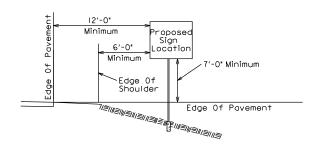
TYPICAL PLACEMENT OF SIGNS IN CUT SECTIONS



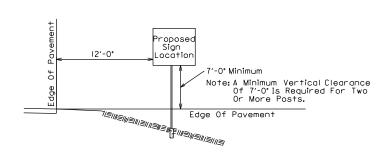
TYPICAL PLACEMENT OF SIGNS IN CUT SECTIONS



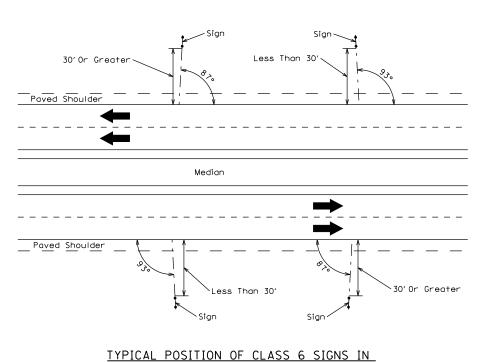
DETAIL SHOWING REQUIRED CLEARING ZONE FOR SIGNS AND DESIGNATION APPLICABLE TO SIGNS IN CUT AND FILL SECTIONS



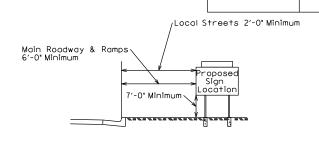
TYPICAL PLACEMENT OF SIGNS ADJACENT TO MAIN ROADWAY



TYPICAL PLACEMENT OF SIGNS ADJACENT TO RAMPS AND CONNECTING ROADS



RELATION TO MAIN ROADWAY



REFERENCE

PROJECT NO

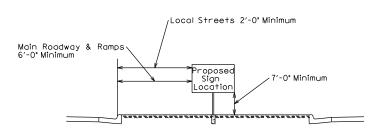
SHEET

NO

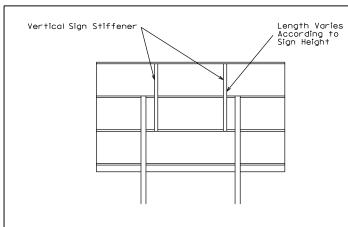
FISCAL

YEAR


TYPICAL PLACEMENT OF SIGNS ADJACENT TO CURBED ROADWAYS



TYPICAL PLACEMENT OF SIGNS ADJACENT TO CURBED ROADWAYS



TYPICAL PLACEMENT OF VERTICAL SIGN STIFFENERS TO BE USED WITH EXISTING POST



SHEET TITLE

SPECIAL DRAWING NO.
SPECIAL PROJECT DETAIL

ROUTE

